

planner huddle-8 student desk

MODEL #: 01266

HUDDLE-8 STUDENT DESK (7 FOOT CIRCLE)

DIMENSIONS + FREIGHT

MODEL #	D"	W"	Η"	F.C.	CUBE	WEIGHT
01266	18"	31"	22" - 32"	70	1.1	36 lbs.
carton	38"	26"	6"			

OVERVIEW

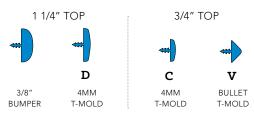
The Huddle-8 desks' unique trapezoid shape lends flexibility to instructors to create and rearrange classroom layouts throughout the day. Place desks back to back for testing arrangements or group multiple desks together in a circle for collaborative learning.

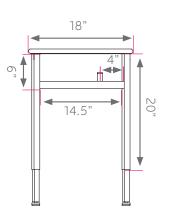
MATERIALS

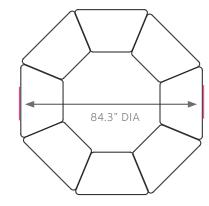
The 1 1/4" or 3/4" thick WORK SURFACE consists of a 45 lb density particle board core with a .030" high pressure laminated surface and a .020" melamine backer sheet. The edge of the work surface features bumper edge molding that is fastened every 6 to 8 inches to assure a long lasting fit. The top is predrilled for ease of installation.

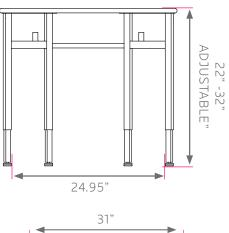
The FRAME consists of 2 corner post leg sets, each leg set consisting of (2) 1 1/4" square 14-gauge tube legs, (2) 1" square 14-gauge steel tube chrome inserts, (1) 1" square 14-gauge steel cross-bar with (1) 7/8" diameter 1 1/2"h back pack peg and a 14-gauge steel plate. Legs adjust in 1" intervals from 22" -32" high. Leg sets are attached together at the rear with a 6" high, 18-gauge steel panel. Legs have 1" adjusting leveling glides.

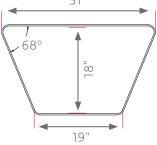
HUDDLE DESK TOP & EDGE PROFILE
















Patented backpack peg keeps student items organized, can be positioned inside or outside of either leg.

Smith System®

Huddle Frame Color Options



Standard Laminate Options

Want to specify a different laminate?

No problem. If you have 20 or more tops of the same color -60 or -38 there is no upcharge. Have 20 or less? We can quote for you with the Wilsonart code and - finish style. We can specify other laminates - call to inquire and get a quote.

Wilsonart[®]

Suggested Standard Laminates:

RED

L.

YELLOW N



MODEL 01266 - SEPTEMBER 2017