



20" deep Flex Desk Model 01360 Shown in Grey Mesh top with Apple edge and Platinum frame. Shown with optional Flavors Chair, Model 11849 and optional EW Tote Tray, Model 30926.

## FLEXLINE™ STUDENT DESKS

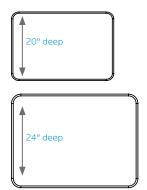
Single-Student and Two-Student desks.

#### **OVERVIEW**

## Designed with durability in mind for high-traffic classrooms.

It takes less flexing to get in and out of a spacious, stable Flex Student Desk. Its design moves the support away from the corners so the student has more knee room for easier ingress/egress, saving time whenever she/he stands up or sits down. Choose from 11 standard laminate colors, 21 standard edge colors and two frame colors.

- Patented backpack peg keeps student items organized. Can be positioned inside or outside of either leg. "Y" Leg shape allows easy ingress and egress for students.
- Adjustable desk height, from 24"-32" in 1" increments. Only two (not four) legs to adjust.
- Durable desktop available in 1<sup>1</sup>/<sub>4</sub>" or <sup>3</sup>/<sub>4</sub>" thickness, all with a high-pressure laminate surface.
- Edge moldings resist wear, choices available (see chart).
- · Rugged powder coat surface on legs resists wear.
- Lockable endcap/glide combination that resists tampering.





MODEL	DESCRIPTION		D"	W"	Н"	WT.	UPS
20" deep							
01356	Flex Desk	Single-Student	20	32	24-32	47	*
01360	Flex Desk	Single-Student	20	27	24-32	41	*
01368	Flex Desk	Single-Student	20	36	24-32	50	*
24" deep							
01370	Flex Desk	Single-Student	24	27	24-32	46	*
01371	Flex Desk	Single-Student	24	36	24-32	55	*
Tie Plate							
17220	Tie Plate for Flex Desk					2	*



### FlexLine™ Two-Student Desks

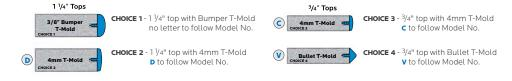
MODEL	DESCRIPTION		D"	W"	Н"	WT.	UPS
20" deep							
01354	Flex Desk	Two-Student	20	48	24-32	61	*
01355	Flex Desk	Two-Student	20	54	24-32	65	
01361	Flex Desk	Two-Student	20	60	24-32	73	
	Flex Desk	Two-Student	20	. –	24-32	89	
24" deep							
01359	Flex Desk	Two-Student	24	72	24-32	98	
01380	Flex Desk	Two-Student	24	54	24-32	72	
01381	Flex Desk	Two-Student	24	60	24-32	88	
01382	Flex Desk	Two-Student	24	48	24-32	67	

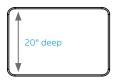


# flexline™ desk **COLOR SELECTION**

#### FRAME COLOR CHOICE FLEX DESK LAMINATE COLOR CHOICE Black Amber Cherry Blond Echo Golden Oak Grey Nebula Pewter Mesh Wild Cherry Platinum Asian Night Fusion Maple Grey Mesh New Age Oak Tan Echo FLEX DESK EDGE COLOR CHOICE Apple Forest Green Persian Blue Red Burgundy Charcoal Mocha Black Cerulean Chocolate Fuchsia Navy Platinum ) White Blueberry Champagne Mint Orange Purple Yellow Clementine

#### FlexLine™ Student Desks Have Top and Edge Choices





## FlexLine™ Single-Student Desks HARD PLASTIC TOP

MODEL	DESCRIPTION		D"	W"	H"	WT.	UPS
20" deep							
01362	Flex Desk, Hard Plastic Top	Single-Student	20	27	24-32	41	*
01369	Flex Desk, Hard Plastic Top	Single-Student	20	36	24-32	50	*

flexline™ desk - *HP TOP* **COLOR SELECTION** 





#### 20"x27" HP Flex Desk Model 01362

Shown in Hard Plastic Cherry top Black frame. Shown optional Steel Bookbox Model 17190.



Patented backpack peg keeps student items organized, can be positioned inside or outside of either leg.



The base's end caps lock in place with adjustable leveling glides.



Make it mobile with casters

Order Model 17576







Model 17200

MODEL	DESCRIPTION	D"	W"	Н"	WT.	UPS
17190	Steel Bookbox	15	20	4	8	*
17200	Wire book basket	15	18	3.5	5	*

## Fully Integrated System

EW Totes containing project packets or individual student work fit both the Cascade Storage unit and underneath select Smith System desks. They can be moved between the two places easily.





#### CASCADE TOTE COMPATIBILITY

DESKS	SW	EW
Silhouette	<b>~</b>	<b>✓</b>
Flex Student	<b>~</b>	<b>~</b>
Flex Two-Student	<b>✓</b>	<b>✓</b>
Arc	<b>✓</b>	<b>V</b>

MODEL	DESCRIPTION		D"	W"	Н"	WT.	UPS
30925	SW (Standard Width) Tote Tray	with Housing	16.8	13.5	3	10	*
30926	EW (Extra Wide) Tote Tray	with Housing	16.8	19.6	3	10	*







