# cascade teacher desk

model #: 26194

double bullet top, box-box-file & file-file

#### **DIMENSIONS + FREIGHT:**

MODEL#	D"	W"	Н"	F.C.	CUBE	WEIGHT
26194	28"	72"	30.25"	70		207 lbs.
carton #1	31"	75"	3"	<b>shipping weight</b> 267 lbs.		
carton #2	26"	21"	32"			
carton #3	26"	21"	32"			

#### **OVERVIEW:**

The Cascade Teacher Desk offers a stable, mobile and versatile workspace with integrated wireway and modesty panel plus the unique capabilities of Cascade storage. It offers a scalable solution for organization, storage and distribution of learning materials.

The 11/4" thick **WORK SURFACE** consists of a 45 lb. density particle board core with a .030" high-pressure laminated surface and a .020" melamine backer sheet. The edge of the work surface features a bumper edge molding (choices listed below) that is mechanically fastened every 6 to 8 inches to assure a long lasting fit.

The **PEDESTAL** is constructed of fully welded 20 gauge steel components and comes standard with 3" plate casters. Each plate caster takes 4 machine screws to fasten to the ped. One pedestal is a **BOX-BOX-FILE** and the other is a **FILE-FILE** pedestal, with drawers on ball bearing slides and a lock for security. The modesty panel is mechanically fastened to the pedestals and to the laminated top.

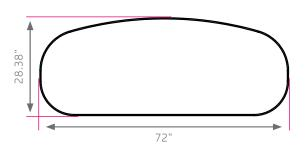
### CASCADE TEACHER TOP & EDGE PROFILE

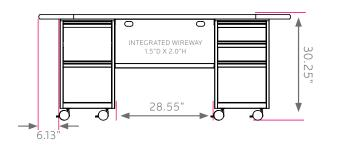
11/4" TOP














## **Cascade Teacher Desk Frame Color Options**



# **Standard Laminate Options**

### Want to specify a different laminate?

No problem. If you have 20 or more tops of the same color -60 or -38 there is no upcharge. Have 20 or less? We can quote for you with the Wilsonart code and - finish style. We can specify other laminates - call to inquire and get a quote.



#### Suggested Standard Laminates:













4878-60 PEW

CLN

MIM

4943-60

HIGH RISE 4996-60 HRE



BBK





FLL

FLAX LINEN MISSION MAPLE 4990-60 7990-60



NEW AGE OAK 7938-60 NEW

Classic Standard Laminates:





PSO



All 13 of the standard laminates are -60 finish, if you need to match a laminate from a previous year, please let us know on your order (example Pewter Mesh 4878-38, our standard is -60).

WILD CHERRY 7054-60 CHE

**GREY NEBULA** 4622-60 GNB

**FUSION MAPLE** 7909-60 MAP

When the WilsonArt Laminate code includes a "Y". "K". "-12" "-78", "Aeon" etc, these are special laminates with an upcharge, even when it contains -38 or -60.

### **Standard Edge Color Options**

