

cascade teacher desk

dual box-box-file pedestal

MODEL #: 26180

DOUBLE BULLET TOP, DOUBLE BOX-BOX-FILE

DIMENSIONS + FREIGHT

MODEL#	D"	W"	H"	F.C.	CUBE	WEIGHT
26180	28"	72"	30.25"	70		207 lbs.
carton #1	31"	75"	3"	shipping weight 267 lbs.		
carton #2	26"	21"	32"			
carton #3	26"	21"	32"			

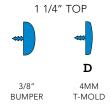
OVERVIEW

The Cascade Teacher Desk offers a stable, mobile and versatile workspace with integrated wireway and modesty panel plus the unique capabilities of Cascade storage. It offers a scalable solution for organization, storage and distribution of learning materials.

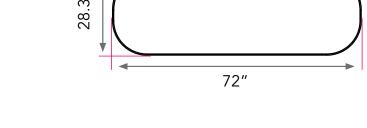
The 1 1/4" thick WORK SURFACE consists of a 45 lb. density particle board core with a .030" high-pressure laminated surface and a .020" melamine backer sheet. The edge of the work surface features a bumper edge molding (choices listed below) that is mechanically fastened every 6 to 8 inches to assure a long lasting fit.

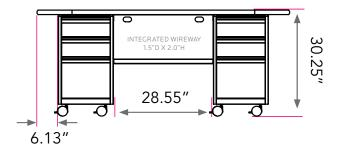
The PEDESTAL is constructed of fully welded 20 gauge steel components and comes standard with 3" plate casters. Each plate caster takes 4 machine screws to fasten to the ped. Both pedestals are BOX-BOX-FILE pedestals with drawers on ball bearing slides and a lock for security. The modesty panel is mechanically fastened to the pedestals and to the laminated top.

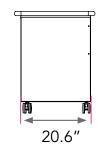
CASCADE TOP & EDGE PROFILE











Cascade Teacher Desk Frame Color Options





Standard Laminate Options

Want to specify a different laminate?

No problem. If you have 20 or more tops of the same color -60 or -38 there is no upcharge. Have 20 or less? We can quote for you with the Wilsonart code and – finish style. We can specify other laminates – call to inquire and get a quote.



Suggested Standard Laminates:



ASIAN NIGHT 7949-60 ANG



BUKA BARK 7982-60 BBK



BOARDWALK OAK 7983-60 BWK



PALISADES OAK 7987-60 PSO



PEWTER MESH 4878-60 PEW



FLAX LINEN 4990-60 FLL



CLASSIC LINEN 4943-60 CLN



MISSION MAPLE 7990-60 MIM



HIGH RISE 4996-60



NEW AGE OAK 7938-60 NEW

Classic Standard Laminates:



FRENCH PEAR 8220-60

RED

L



WILD CHERRY 7054-60 CHE

YELLOW N



GREY NEBULA 4622-60 GNB



FUSION MAPLE 7909-60

All 14 of the standard laminates are -60 finish, if you need to match a laminate from a previous year, please let us know on your order (example Pewter Mesh 4878-38, our standard is -60).

When the WilsonArt Laminate code includes a "Y", "K", "-12" "-78", "Aeon" etc, these are special laminates with an upcharge, even when it contains -38 or -60.

Standard Edge Color Options

