

interchange tote tray + housing

MODEL #: 66013 & 66014

OVERVIEW

Smith System™ Cascade series totes with housings provide storage for a wide variety of items in today's classroom. The tote trays can be transferred to work areas or stored in a central location using one of our Cascade storage units.

Only standard width (SW) Cascade tote trays fit our Interchange Desks.

The Interchange $^{\text{TM}}$ Series tote housing is made of 16-gauge steel and is powder coated platinum for a long lasting durable finish. The side rails are mechanically riveted to the steel housing using steel rivets. The side rails are made of super tough ABS plastic and designed to glide and tilt the Tote with ease..

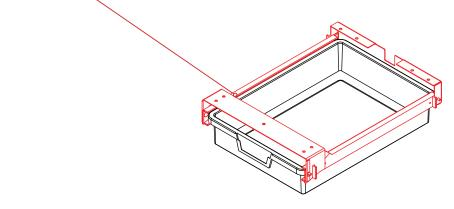
The clear totes are made of durable, recyclable ABS plastic, which allow the contents to be easily identified.

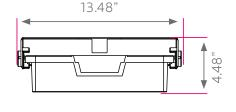
INTERCHANGE CASCADE TOTE TRAY COMPATABILITY

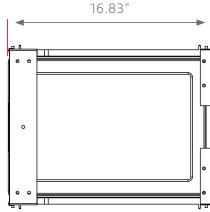
SW TOTE
✓
~
V
~
V
V
~

DIMENSIONS

	MODEL#	D"	W"	Н"	F.C.	WEIGHT
	66013 tote tray w/ housing	16.8"	13.5"	4.48"	70	10 lbs.
	66014 housing only - no tray	16.8"	13.5"	4.48"	70	8 lbs.







TRAY HOUSING





ABS CLEAR PLASTIC

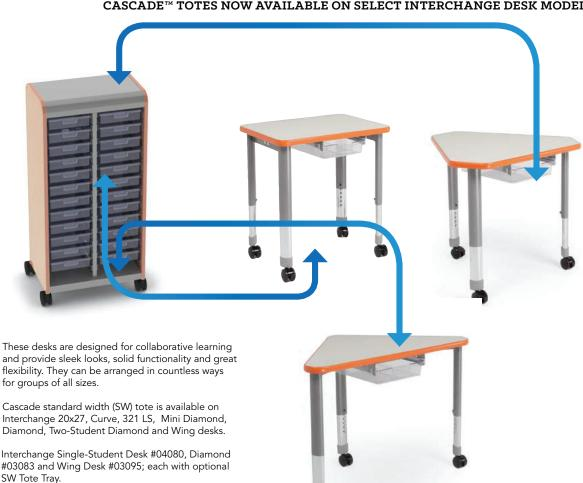


interchange tote tray + housing

MODEL #: 66013 & 66014

Compact and contempo

CASCADE™ TOTES NOW AVAILABLE ON SELECT INTERCHANGE DESK MODELS.



Cascade standard width (SW) tote is available on Interchange 20x27, Curve, 321 LS, Mini Diamond, Diamond, Two-Student Diamond and Wing desks.

#03083 and Wing Desk #03095; each with optional SW Tote Tray.