Smith System[®]

Planner® Studio Planner Studio 48x48 Butcher Block Tables

25239BUTCHER, 25240BUTCHER, 25241BUTCHER

MODEL#: 25236BUTCHER, 25237BUTCHER, 25238BUTCHER,

Specification Sheet www.smithsystem.com



OVERVIEW

Planner Studio is ideal for all kinds of classroom activities. The heavy duty construction contributes to a sturdy work surface that can hold 400 pounds. The Planner Studio table is shipped ready to assemble.

MATERIALS

The 1 1/4" thick work surface consists of a 45 lb density particle board core with a .030" high pressure laminated surface and a .020" melamine backer sheet. The edge of the work surface features a 3mm flat self edge.

The frame consists of two fully welded leg segments and a center support channel. The legs are attached to the pre-drilled holes in the top with #10 x 5/8" wood screws through a 14-gauge steel mounting plate. The mounting plate is welded to (2) 60mm x 60mm 14-gauge steel square tube legs which are welded to a 1" x 2" 14-gauge steel tube cross bar. The center support channel is 2" x 3" 14-gauge steel, with 14-gauge steel end plates for maximum stability. The center support channel is connected to the legs by (4) connector bolts. 4" casters are standard.

LEG COLOR OPTIONS *Additional Lead Time





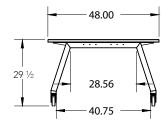
BUTCHER BLOCK DETAILS

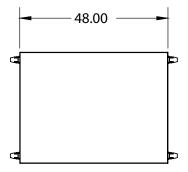


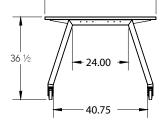
BUTCHER BLOCK

DIMENSIONS

| Model | Description | D" | w" | H" | WT |
|----------------------------|--------------------------------------|----|----|----|-----|
| 48x48 Butcher Block Models | | | | | |
| 25236BUTCHER | 48x48 Studio Butcher Block w/casters | 48 | 48 | 29 | 143 |
| 25237BUTCHER | 48x48 Studio Butcher Block w/glides | 48 | 48 | 29 | 143 |
| 25238BUTCHER | 48x48 Studio Butcher Block w/casters | 48 | 48 | 36 | 146 |
| 25239BUTCHER | 48x48 Studio Butcher Block w/glides | 48 | 48 | 36 | 146 |
| 25240BUTCHER | 48x48 Studio Butcher Block w/casters | 48 | 48 | 40 | 150 |
| 25241BUTCHER | 48x48 Studio Butcher Block w/glides | 48 | 48 | 40 | 150 |







48.00

