


# Planner<sup>®</sup> Studio Planner Studio 30" Deep Adjustable Tables

MODEL#: 25256, 25257, 25266, 25267



## DIMENSIONS

Model	Description	D"	w"	H"	WT
25256	Studio Adjustable Height Table w/casters	30	60	29-40	107
25257	Studio Adjustable Height Table w/glides	30	60	29-40	111
25266	Studio Adjustable Height low-range Table w/casters	30	60	21-29	104
25267	Studio Adjustable Height low-range Table w/glides	30	60	21-29	108



## **OVERVIEW**

Planner Studio is ideal for all kinds of classroom activities. The heavy duty construction contributes to a sturdy work surface that can hold 400 pounds. The Planner Studio table is shipped ready to assemble.

#### MATERIALS

The 1 1/4" thick work surface consists of a 45 lb density particle board core with a .030" high pressure laminated surface and a .020" melamine backer sheet. The edge of the work surface features a 3mm flat self edge.

The frame consists of two fully welded leg segments and a center support channel. The legs are attached to the pre-drilled holes in the top with  $#10 \times 5/8"$  wood screws through a 14-gauge steel mounting plate. The mounting plate is welded to (2) 60mm × 60mm × 2mm 14-gauge steel square tube legs. The center support channel is 14-gauge steel, with 14-gauge steel end plates for maximum stability. The center support channel is connected to the legs by (3) connector bolts on each side, for a total of (6).

### PLANNER STUDIO EDGE PROFILE

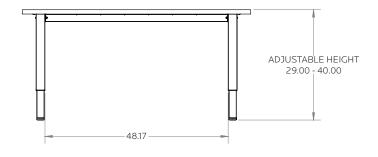


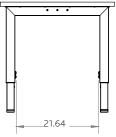
H to follow Model No.

1 1/4" top with 3mm 90 degree corner



1 1/4" top with 3mm rounded corner F to follow Model No.





#### STANDARD LAMINATE OPTIONS

Want to specify a different laminate?

No problem. If you have 20 or more tops of the same color -60 or -38 there is no upcharge. Have 20 or less? We can quote for you with the Wilsonart code and finish style. We can specify other laminates - call to inquire and get a quote.

## SUGGESTED SURFACE LAMINATE OPTIONS



When the WilsonArt Laminate code includes a "Y", "K", "-12" "-78","Aeon" etc, these are special laminates with an upcharge, even when it contains -38 or -60.

#### LEG COLOR

7054-60

