

# Theorem<sup>™</sup> 30" Stool Rod Frame (a-shell)

## MODEL #: 44891





#44891U - SEAT PAD

#### OVERVIEW

Comfortable seat helps students keep proper posture and provides support for back and legs. Flat seat pan with waterfall front edge. Chair shell comes in 10 colors and frame in Platinum only.

#### MATERIALS

The SHELL is a Nylon Plastic material with a shallow seat pan. The back supplies rigid support while being specifically designed with added flexibility that adapts to individual requirements and supplies long lasting comfort.

The FRAME is constructed of strong  $0.875'' \times 14$ -gauge tubing that is powder painted for long lasting, durable finish. The shell is attached to 14-gauge mounting plate.

The optional SEAT PAD is a molded seat foam made with heavy duty polyester fabric and a curved plywood substrate. Available as an add-on option for all Theorem chairs.

### SHELL COLOR OPTIONS



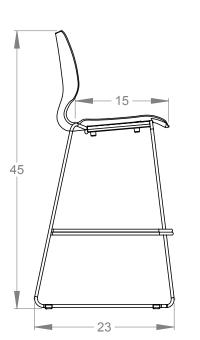
#### FRAME COLOR:

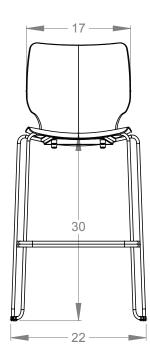
CHROME

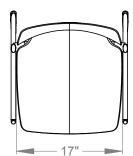


### DIMENSIONS

Model	Description	D"	w"	H"	F.C.	Cube	WT
44891	Theorem Rod Frame Stool	23	23	30			15
	shipping dimensions	27.25		42.5			
44891U	w/ seat pad	23		31.5			17.5
	shipping dimensions	27.25	21.5	42.5	125	2.4	







# Smith System<sup>®</sup>

WWW.SMITHSYSTEM.COM